GO TEAM MEETING #1

October 2, 2023

Roll Call, Establish Quorum

Role	Name (or Vacant)	Present or Absent
Principal	Tara Stifler	
Principal	Emanuel Mathis	
Parent/Guardian	Tikia Cross (Secretary)	
Parent/Guardian	Breanna Thompson	
Parent/Guardian	Priscilla Catlin (Chair)	
Parent/Guardian	VACANT	
Instructional Staff	Carita Harvey (Cluster Rep)	
Instructional Staff	Rashad Chase	
Instructional Staff	Gina Hines (Vice Chair)	
Instructional Staff	Gerald Stewart	
Community Member	April Jordan	
Community Member	Tom Zolot	
Swing Seat	Brandon Raper	

Agenda

School Strategic Plan

Strategic Plan & Priorities Review

Data Discussion

Spring EOG Milestones

Fall BOY MAP

Go Team Summit Sharing

Principal's Report

Current Enrollment & Attendance

Public Comment



Approve Previous Minutes

Linked Here

Fill Vacant Seats

Elementary Family

2021-2025 STRATEGIC PLAN

2025 Objective and Priorities



Our families love us and all of our KIPPsters thrive academically.





Learning **Experience**

Our schools offer a consistent, joyful, academically excellent, identity affirming experience from campus to campus.



Alumni Success

Upon high school graduation, alumni are equipped to pursue their passion and are *supported* on their chosen path to economic independence.



Equity

KIPP Metro Atlanta is eliminating systems of oppression and lifting up voices within our school community.



Family Partnerships

KIPP Metro Atlanta families are engaged with their schools and impacting change for our community.



Growth

KIPP Metro Atlanta Schools is built to last - getting stronger as we get bigger.

2025 Goals

Our families love us

We will increase our family love score from 29% to 60% by June 2025



All of our KIPPsters thrive academically

We will triple our KIPPsters reading on grade level, from 17% to 51%+ by 2025



Learning Experience

At least 75% of scholars at each campus are demonstrating significant growth by 2025



Alumni Success

We will increase our high school graduation rate from 84% to 94% by 2025



Equity

Our school culture
norms are
inclusive, honoring
our communities'
diversity,
increasing our
perception data
from 40% to 70%
by 2025



Family Partnerships

Continuation
between grades,
for reasons within
our control,
increases from 92%
to 97% by 2025



Growth

We have strengthened our cores systems, decreasing high pain points from 70% to 35% by 2025

SY23-24 Priorities

- Consistent, Warm & Joyful School Culture: The Beautiful Noise
- Family as Partners
- Teach to Grow, Teach to Know





Learn: Comprehensive Goals

KWPA: K-8 Comprehensive Goals

	Collective	Individual
CCRPI	As a school, we will grow our summary score from an F	to a D on our 2024 CCRPI Report .
Attendance	At least 75% of scholars attend school more than 90% of the school year.	As a Warrior, I will attend school more than 90% of days this school year.
	80% of 3rd-8th grade scholars will score Developing or better on all Georgia Milestones EOG Assessments.	
	25% of 3rd-8th grade scholars will score Proficient or better on the ELA Georgia Milestones Assessment.	As a Warrior, I will meet my individualized
EOG Milestones	25% of 3rd-8th grade scholars will score Proficient or better on the Math Georgia Milestones Assessment.	KIPPsters Up goal on each Georgia Milestones EOG Assessment I take this
	25% of 5th & 8th grade scholars will score Proficient or better on the Science Georgia Milestones Assessment.	year.
	25% of 8th grade scholars will score Proficient or better on the Social Studies Georgia Milestones Assessment.	

KWPA: K-8 Comprehensive Goals

	Collective	Individual						
Culture	Reduce Out-of-School Suspension (OSS) number by 50% (157 total), compared to SY23.	As a Warrior, I will meet behavioral expectations by working to						
	SY24 KWPA Additional School-Wide Goals							
GBF	At least 85% of teachers get to and maintain proficiency on GBF Phase 3 Management & Rigor by the end of Semester 1.* (maintain includes semester 2)							
Families	KWPA K-8 will receive a Family Love Score average	(fall and spring) of 75 or higher.						

^{*}Teachers who are mid-year hires should reach this proficiency level within 6 months of their start date rather than by the end of Semester 1.

KWPA: K-8 Comprehensive Goals

	Collective	Individual
	SY24 KWPA Additional School	-Wide Goals
	75% of K-8 scholars will hit typical/growth KIPPsters up Target Growth Goal on all MAP (ELA & Math) Assessments	
MAP	65% of K-2 scholars will score in the top two quintiles on ELA MAP	As a Warrior, I will meet my individualized KIPPsters Up goal on each MAP Assessment I take this year.
	70% of K-2 scholars will score in the top two quintiles on Math MAP	
K-4 Reading	65% of K-4 scholars are reading on grade level (DIBELS) by end of year	As a Warrior, I will fluently read a grade level passage by the end of the year

CONNECTING THE STRATEGIC PLAN & CONTINUOUS IMPROVEMENT PLAN



Literacy



80% Developing or higher on GMAS; 25% Proficient or Distinguished



Formative Assessments, MAP, Milestones

Numeracy



80% Developing or higher on GMAS; 25% Proficient or Distinguished



Formative Assessments, MAP, Milestones

Attendance



At least **75%** of scholars **attend** school more than 90% of the school year.



APS Graphs CCRPI Attendance Rates

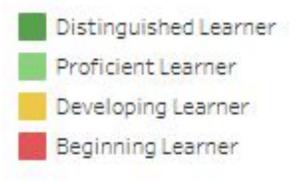
DATA DISCUSSION



Learn: Spring 2023 GMAS Results

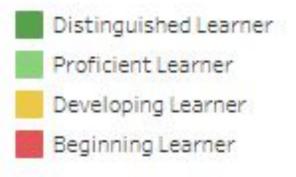
EOG Milestones Results 2023

school	Test Subject	Grade	year	Comparison	Tested			
KIPP Woodson	ELA	All	2023	All	575	59%	28%	11%
Park	Math	All	2023	All	578	62%	28%	9%
	Sci	All	2023	All	172	68%	17%	12%
	Soc	All	2023	All	80	74%	20	9%




EOG Milestones Results 2023: 3rd GRADE

school	Test Subject	Grade	year	Comparison	Tested			
KIPP Woodson	ELA	All	2023	All	575	65%	24%	6 9%
Park	Math	All	2023	All	578	56%	34%	10%

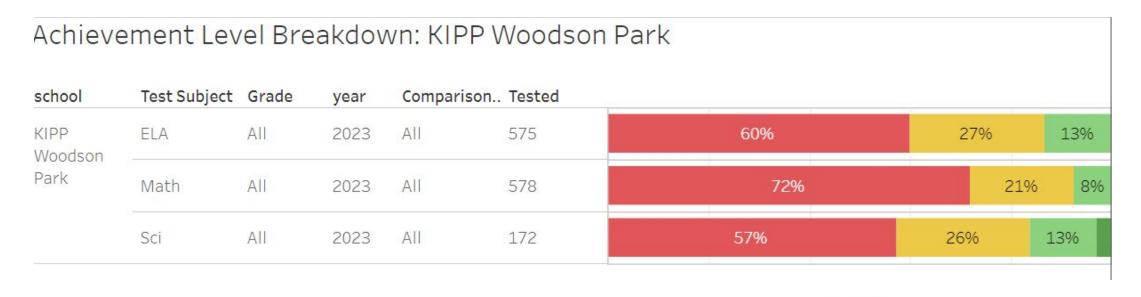


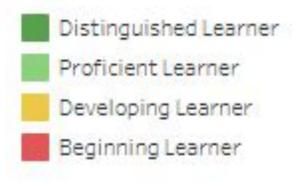
EOG Milestones Results 2023: 4th GRADE

school	Test Subject	Grade	year	Compariso	n Tested			
KIPP Woodson	ELA	AII	2023	All	575	64%	28%	6%
Park	Math	All	2023	All	578	61%	27%	9%



EOG Milestones Results 2023: 5th GRADE





EOG Milestones Results 2023: 6th GRADE

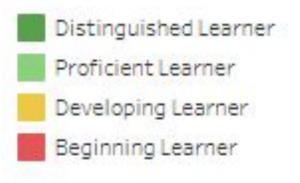
Achievement Level Breakdown: KIPP Woodson Park

school	Test Subject	Grade	year	Comparison	Tested			
KIPP Woodson	ELA	All	2023	All	575	59%	22%	17%
Park	Math	All	2023	All	578	50%	33%	16%

Distinguished Learner
Proficient Learner
Developing Learner
Beginning Learner

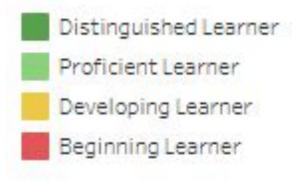
EOG Milestones Results 2023: 7th GRADE





EOG Milestones Results 2023: 8th GRADE

school	Test Subject	Grade	year	Comparison.	. Tested			
KIPP Woodson	ELA	All	2023	All	575	45%	42%	9%
Park	Math	All	2023	All	578	70%		23%
	Sci	All	2023	All	172	80%		7% 10%
	Soc	All	2023	All	80	74%		20%

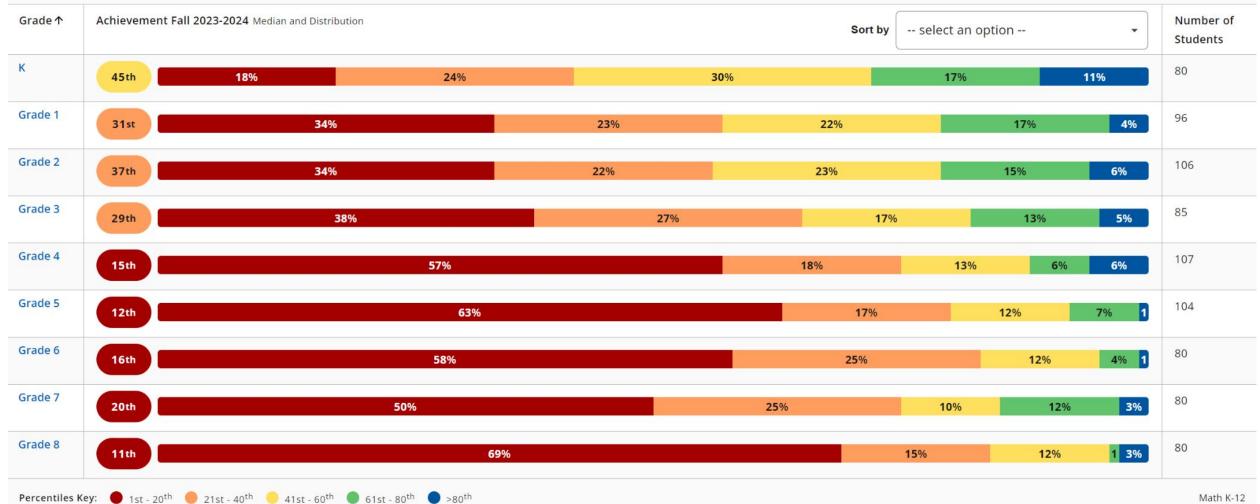




Learn: Fall 2023 MAP Results

Achievement by Grade

KIPP Woodson Park Academy | Math K-12

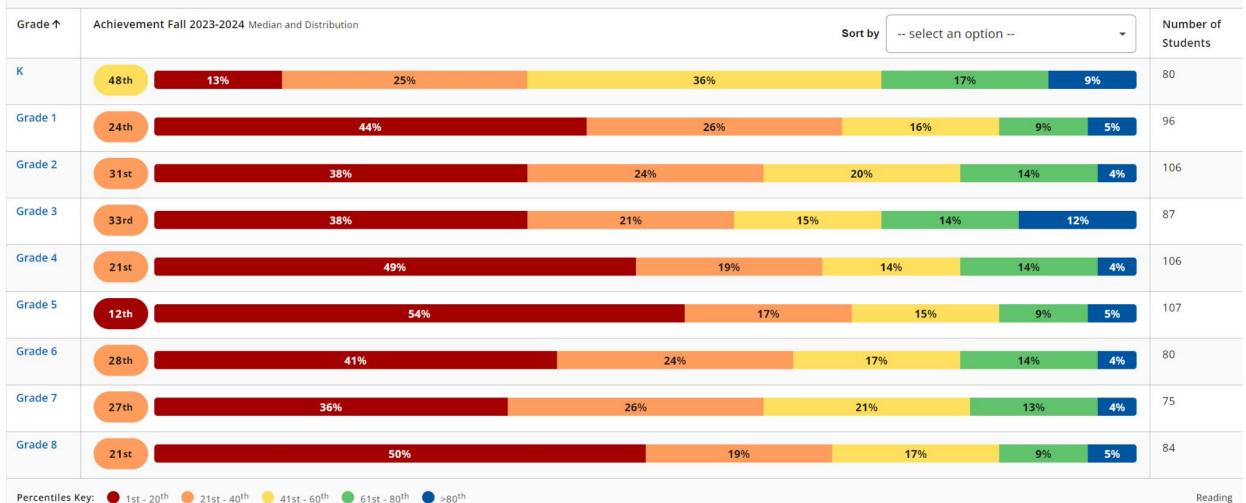


Math K-12 KIPP Woodson Park Academy Rostered Fall 2023-2024 Tested Fall 2023-2024

More information about this chart 🗸



KIPP Woodson Park Academy | Reading



Reading KIPP Woodson Park Academy Rostered Fall 2023-2024 Tested Fall 2023-2024

More information about this chart >

GO TEAM DISCUSSION: DATA PROTOCOL

• What do you notice?

• What are your wonderings?

• What additional questions do you have?



Learn: GO Team Summit Sharing

PRINCIPAL'S REPORT



ENROLLMENT

Projected Enrollment	820
Current Enrollment	879
Difference	+59

Attendance



Usher	
62.5%	
Boyd 62.4%	
Carver Early 66.5%	
Douglass 51.3%	
Finch 74.9%	
FL Stanton 65.0%	
Harper-Archer ES 74.3%	
Invictus 54.7%	
Perkerson 67.8%	
Scott 77.4%	
Sylvan 55.8%	
Usher-Collier 70.9%	



Public Comment



Announcements

- 1. GO Team Orientation & Trainings
 - a. reach out to Go Team Support if struggling to get into ELiS
- 2. Quarter 1 Awards Day for K-4 (not 2nd) on Thursday, 2nd, 5-8 Friday!
- 3. Spread the News! We need families to take the ONE VOICE Survey!!!
- Fall Break Next Week!











